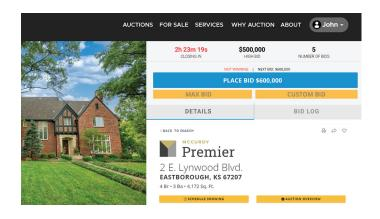
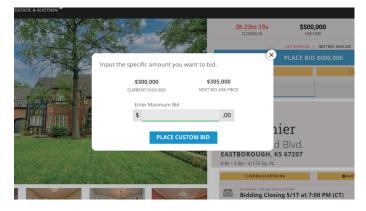
HOW TO PLACE A CUSTOM BID



◀ STEP 1

Below the bid button click "CUSTOM BID" hutton.

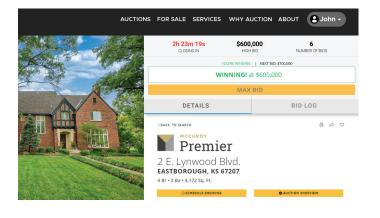


◆ STEP 2

Type in any bid amount that is above the current asking price then click "PLACE BID" and "CONFIRM BID".

Once you have confirmed your bid, you are not able to cancel or delete it.

If you do not want to place the bid, hit the red X next to confirm.



◆ STEP 3

If you are winning the auction, the bidding button will be green and say "WINNING! At \$X" with your winning bid amount.

Once you have been outbid, the bidding button will return to blue with the next bidding increment amount and say "not winning" above the bid button

